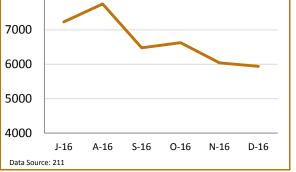
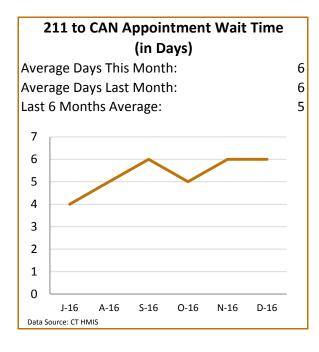
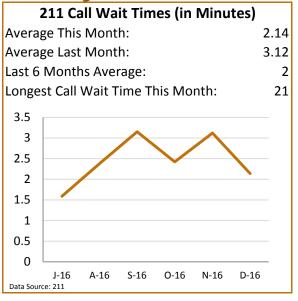
## Statewide Coordinated Entry Report











#### Percent Diverted by 211 This Month: 61% 59% Last Month: Last 6 Months Average: 61% 70% 60% 50% 40% 30% 20% 10% 0% J-16 A-16 S-16 0-16 N-16 D-16 Data Source: 211 and CT HMIS

Appointment Capacity						
Total Number of Appointment Slots:		2,180	т	Total Number of No Shows:		1134
Total Number of Scheduled Appointments:		ts: 2,375	Percent of	Percent of Appointment Capacity Filled:		109%
Total Number of Attended Appointments:		s: 953	Percer	Percent of Appointments Attended:		
2523 808 1022	1196 1229	8 <mark>2</mark> 706 2 1262 1105	180 <mark>2591</mark> 22 1096 1009	2492 1037 978	2180 2375 1134 953	
Jul '16	Aug '16	Sep '16	Oct '16	Nov '16	Dec '16	
Data Source: CT HMIS						

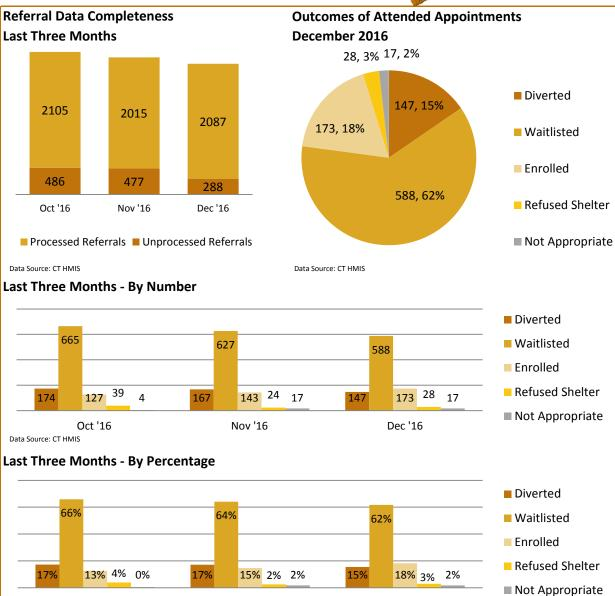


## December-2016

# Statewide Coordinated Entry Report



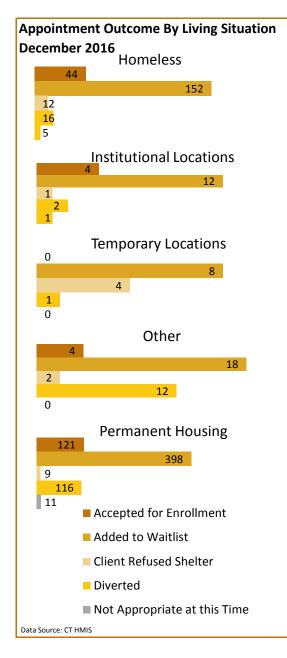
## December-2016



Nov '16



Oct '16 Data Source: CT HMIS





Dec '16