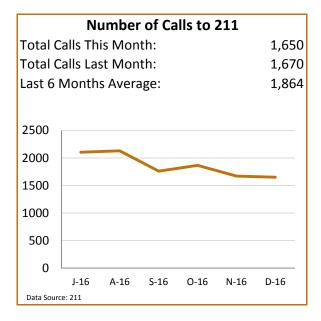
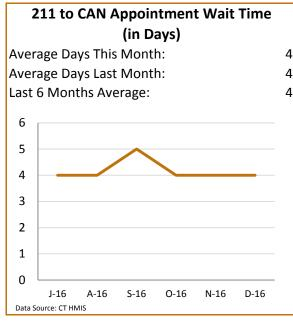
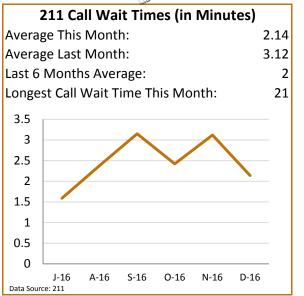
## Greater Hartford Coordinated Entry Report

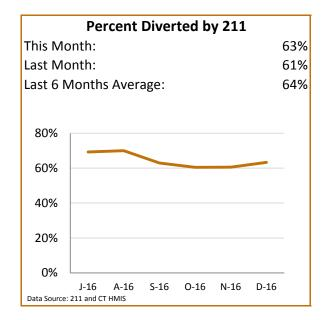


## December-2016









		Appoint	tment Ca	pacity			
otal Number of A	394		Total Number of No Shows:				
Total Number of Scheduled Appointments:			616	Percent of Appointment Capacity Filled:			156%
Total Number of Attended Appointments:			205	Percent of Appointments Attended:			33%
■ Total S 631 394	ilots Total Scheo 632 394	duled Appointm 664 394		Total Attende	ed Appointments 651 394	■ No Show 616 394	
217 92	245	247	57	228 232	208	205	
Jul '16	Aug '16	Sep '16		Oct '16	Nov '16	Dec '16	
Data Source: CT HMIS							



## Greater Hartford Coordinated Entry Report



## December-2016

