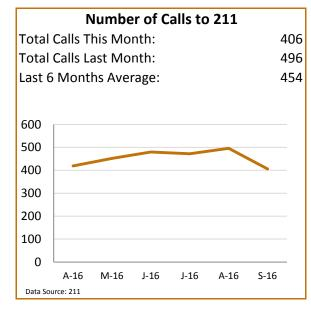
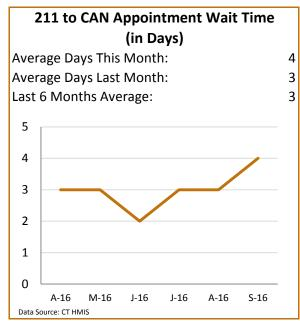
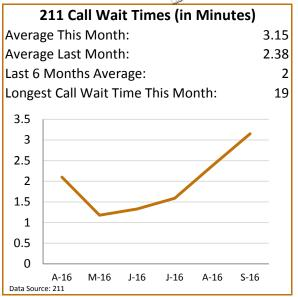
## Southeastern CT Coordinated Entry Report

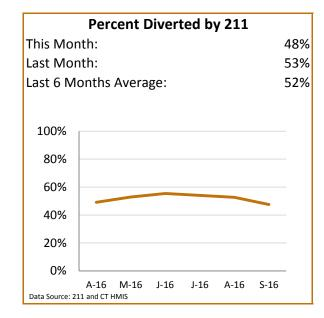


## September-2016









Appointment Capacity				
Total Number of Appointment Slots:	130	Total Number of No Shows:		93
Total Number of Scheduled Appointments:	208	Percent of Appointm	nent Capacity Filled:	160%
Total Number of Attended Appointments:		Percent of Appointments Attended:		48%
Total Slots Total Scheduled Appoin	ntments To	237 130 130	No Show	
99 98 98 10 106 65	00 108	78 117	78 110 93	
Apr '16 May '16 Jun '1 Data Source: CT HMIS	16 Ju	ul '16 Aug '16	Sep '16	



## Southeastern CT Coordinated Entry Report



## September-2016

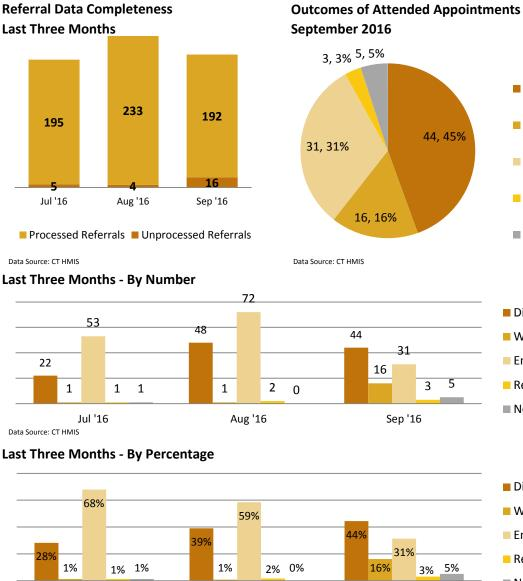
7

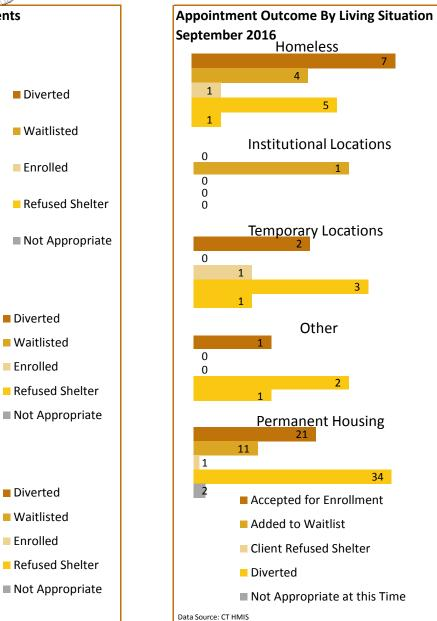
5

3

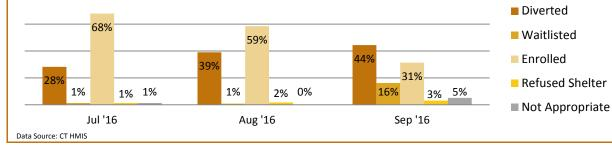
2

34





Diverted Waitlisted Enrolled



CONNECTICUT COALITION to END HOMELESSNESS