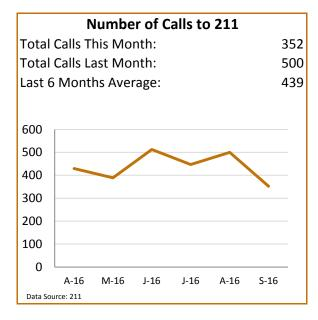
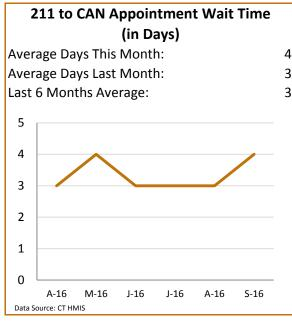
Meriden, Middletown, Wallingford Coordinated Entry Report







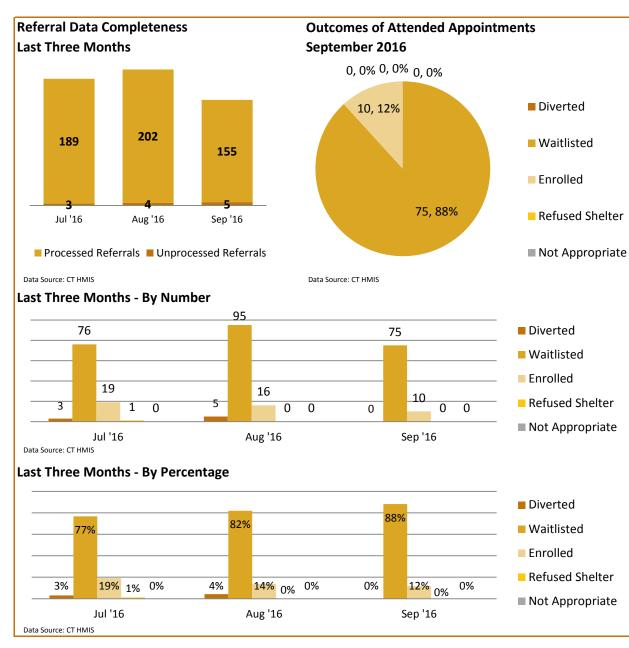


September-2016

Percent Diverted by 211											
This Month:											
Last Month:											
Last 6 Months Average:							57%				
100%							_				
80%							_				
60%	-						_				
40%							-				
20%							-				
0%							-				
Data Source: 2	A-16 11 and CT H	M-16 HMIS	J-16	J-16	A-16	S-16					

Appointment Capacity												
Total Number of Appointment Slots:			286	Total Number of No Shows:			70					
Total Number of Scheduled Appointments:			160 Percent of Appointment		ppointment C	apacity Filled:	56%					
Total Number of Attended Appointments:			85	Percent of Appointments Attended:			53%					
Total Slots Total Scheduled Appointments Total Attended Appointments No Show												
	286	286	286	286	28	6	286	_				
	184 90 39	158 89 64	215	192	99	206 116 86	160 85 70					
	Apr '16	May '16	Jun '16	Jul	'16	Aug '16	Sep '16					
Data Sourc	ce: CT HMIS											





Meriden, Middletown, Wallingford Coordinated Entry Report

