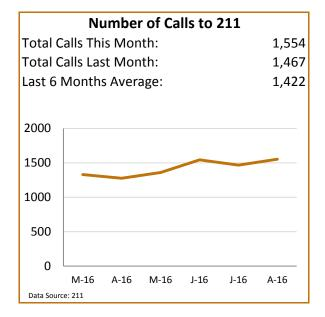
Fairfield County Coordinated Entry Report

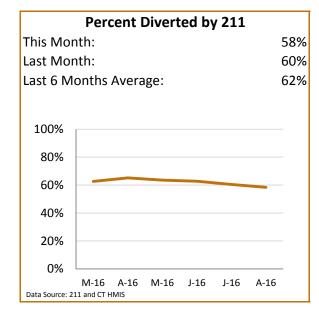


August-2016









		Appointm	nent Capac	ity		
Total Number of Appointment Slots: Total Number of Scheduled Appointments:			611 Total Nu		lumber of No S	hows: 24
			615 F	Percent of Appoi	of Appointment Capacity Filled:	
Total Number of Attended Appointments:			313	Percent of Appointments Attended:		
Total Slots		led Appointmer		Attended Appoint		iow
611 6	511	611	611	611	611	
484 201 163	467 215 188	523 223 175	27	235 573	280 173	5 313 247
Mar '16	Apr '16	May '16	Jun '1	6 Jul	'16 Au	ıg '16
Data Source: CT HMIS						



Fairfield County Coordinated Entry Report



Diverted

Waitlisted

Enrolled

Diverted

Waitlisted

Refused Shelter

Not Appropriate

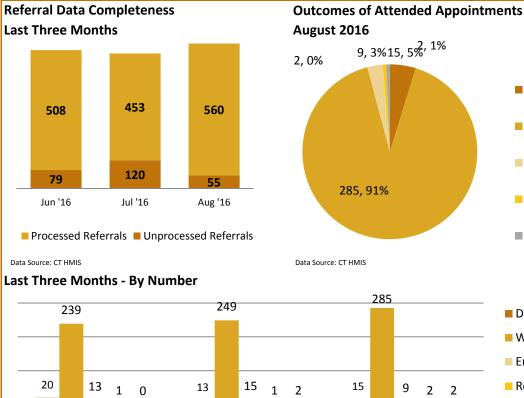
Enrolled

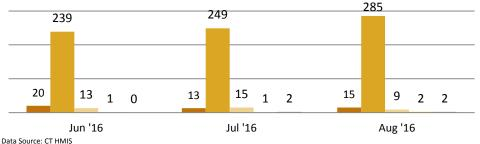
Refused Shelter

Not Appropriate

9, 3%15, 5%^{2, 1%}

August-2016





Last Three Months - By Percentage

