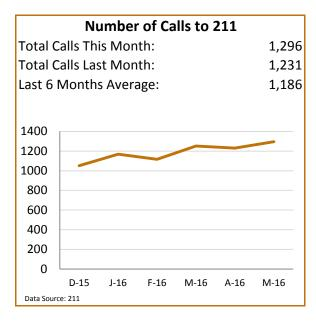
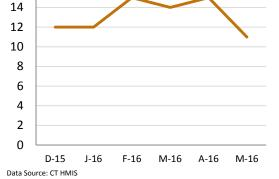
Greater New Haven Coordinated Entry Report

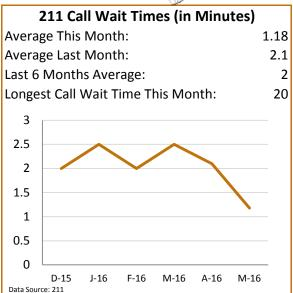


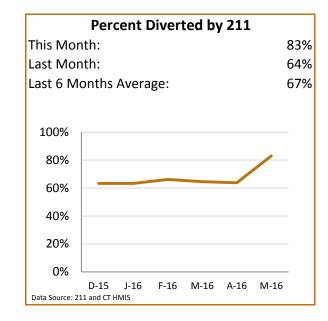
May-2016

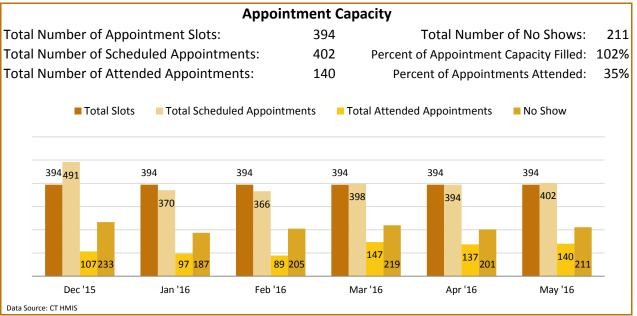


| 21 | 1 to CAN Appointment Wait Time | |
|-----------------------------|--------------------------------|----|
| | (in Days) | |
| Avera | ge Days This Month: | 11 |
| Average Days Last Month: 15 | | 15 |
| Last 6 Months Average: 13 | | 13 |
| 16 | | |
| 14 | | |
| | | |











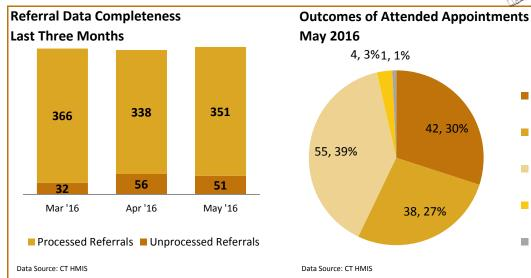
Greater New Haven Coordinated Entry Report



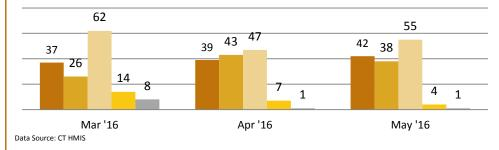
42, 30%

38, 27%

May-2016



Last Three Months - By Number



Last Three Months - By Percentage

