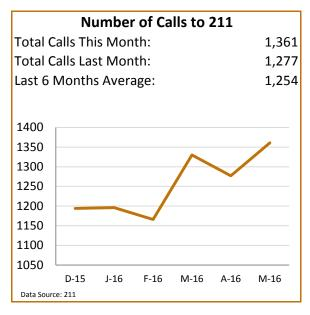
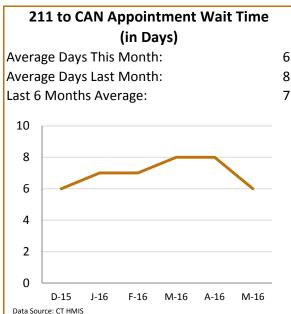
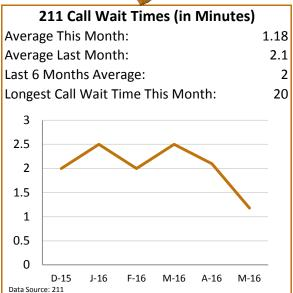
Fairfield County Coordinated Entry Report

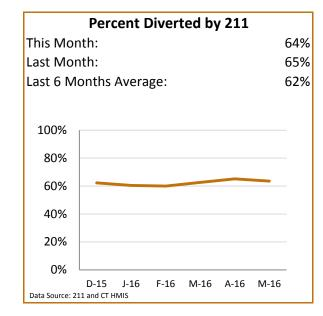


May-2016









	A	ppointmen	t Capacity			
Total Number of Appointment Slots:			1	Total Number of No Shows:		175
Total Number of Scheduled Appointments:		s: 52	3 Percen	Percent of Appointment Capacity Filled:		86%
Total Number of Attended Appointments:		: 22	3 Per	Percent of Appointments Attended:		
Total Slots	Total Scheduled A		Total Attend	ed Appointments	No Show 611 523	
179 138	186 193	179 174	201	215	223	
Dec '15 Data Source: CT HMIS	Jan '16	Feb '16	Mar '16	Apr '16	May '16	



Fairfield County Coordinated Entry Report

Data Source: CT HMIS



May-2016

Appointment Outcome By Living Situation

Homeless

Institutional Locations

Temporary Locations

1

42

3

May 2016

0

0

0

0

0

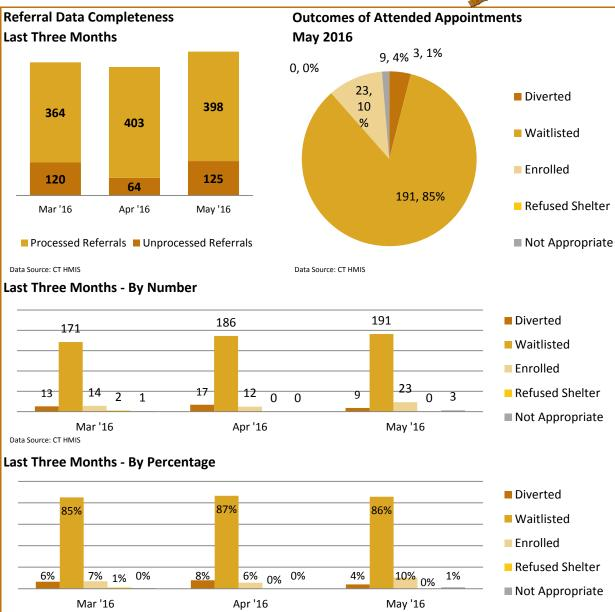
0

0

0

0 0

1



Other 1 8 0 0 0 Permanent Housing 19 137 0 8 0 Accepted for Enrollment Added to Waitlist Client Refused Shelter Diverted Not Appropriate at this Time Data Source: CT HMIS

CONNECTICUT COALITION TO END HOMELESSNESS