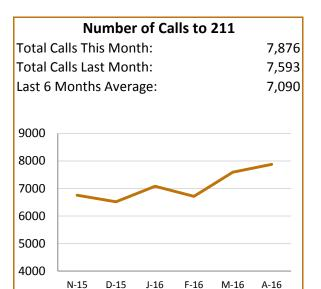
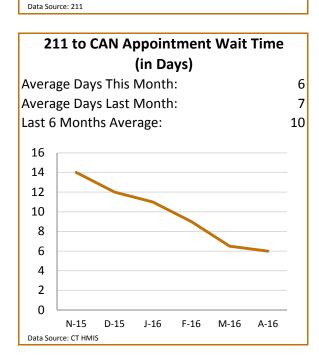
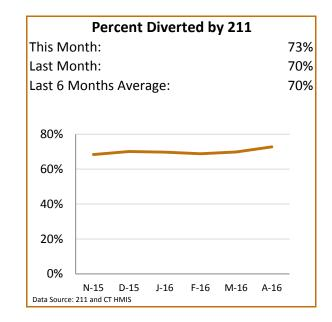
Statewide Coordinated Entry Report











Appointment Capacity						
Total Number of Appointment Slots:				Total Number of No Shows:		836
Total Number of Scheduled Appointments:			Percent o	Percent of Appointment Capacity Filled:		97%
Total Number of Attended Appointments:			Perce	Percent of Appointments Attended:		39%
Total Slots	Total Scheduled			Total Attended Appo	2180 2121 836	
663	556	594	610	850	817	_
Nov '15	Dec '15	Jan '16	Feb '16	Mar '16	Apr '16	
Data Source: CT HMIS						



April-2016

Statewide Coordinated Entry Report

3% 2%

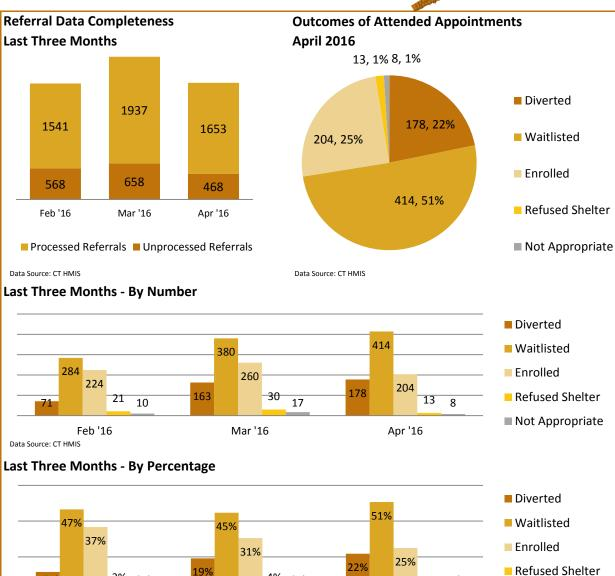
Feb '16

12%

Data Source: CT HMIS

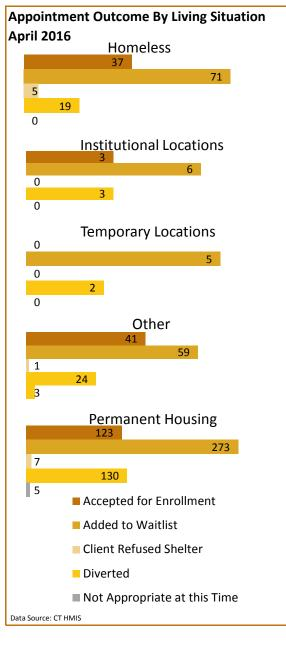


April-2016



4% 2%

Mar '16





Not Appropriate

2% 1%

Apr '16