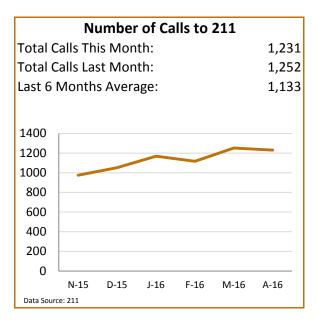
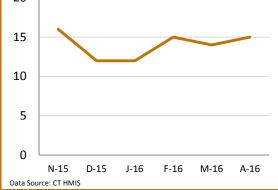
Greater New Haven Coordinated Entry Report

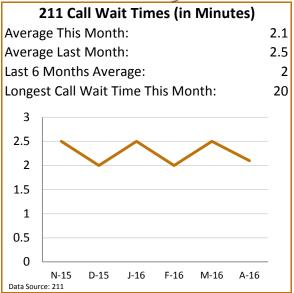


April-2016

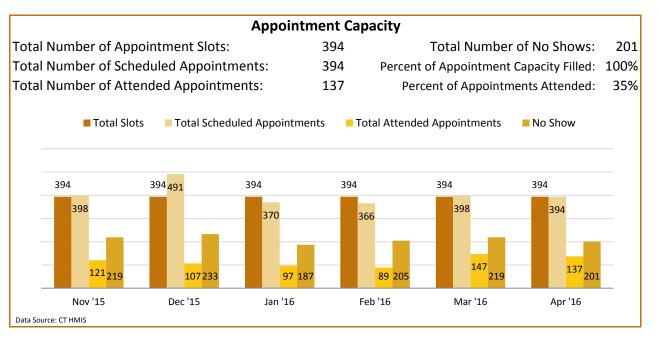


211 to CAN Appointment Wait Time					
(in Days)					
Average Days This Month:	15				
Average Days Last Month:	14				
Last 6 Months Average:	14				
20					





	Per	cent [Diver	ted by	y 211		
This Month:							64%
Last Month:							65%
Last 6 Months Average:							63%
100%							
80%							
60%							
40%							
20%							
0%							
Data Source: 2	N-15	D-15	J-16	F-16	M-16	A-16	





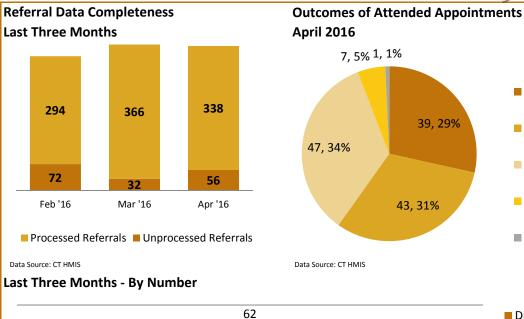
Greater New Haven Coordinated Entry Report

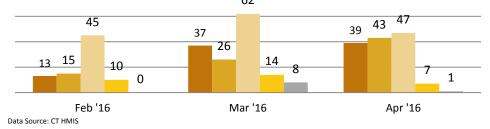


39, 29%

43, 31%

April-2016





Last Three Months - By Percentage

