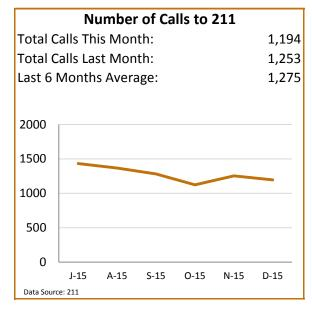
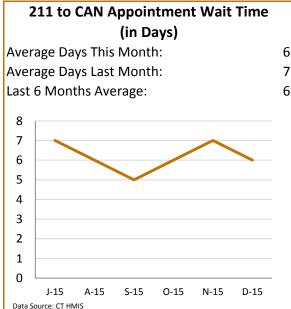
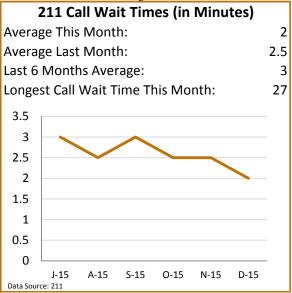
Fairfield County Coordinated Entry Report

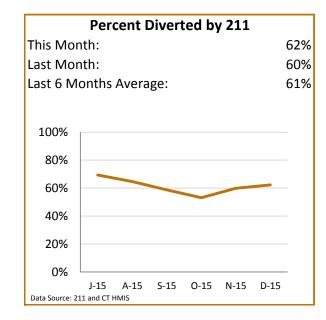


December-2015









Appointment Capacity							
Total Number o	611	Total Number of No Shows:			138		
Total Number of Scheduled Appointments:			480	Percent of Appointment Capacity Filled:			79%
Total Number of Attended Appointments:			179	Percent of Appointments Attended:			37%
Total Slots Total Scheduled Appointments Total Attended Appointments No Show 611 611 611 611 611 611 611							
622 253	243	568 264 194	509	272 132	478 215 138	480 179 138	
Jul '15 Data Source: CT HMIS	Aug '15	Sep '15	Oc	t '15	Nov '15	Dec '15	



Fairfield County Coordinated Entry Report



December-2015

