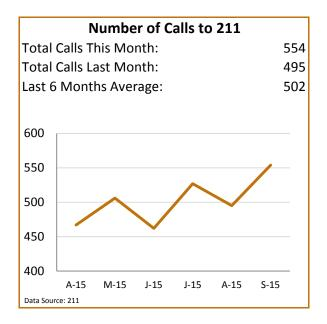
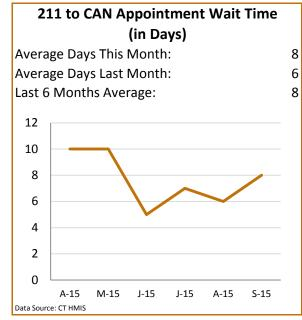
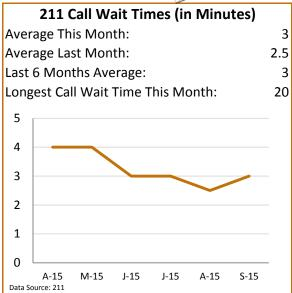
## Litchfield/Waterbury Coordinated Entry Report

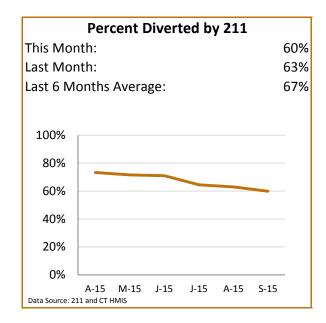


## September-2015









Appointment Capacity								
Total	otal Number of Appointment Slots:					Total Number	of No Shows:	105
Total Number of Scheduled Appointments:				209	Percent o	f Appointment (	Capacity Filled:	131%
Total Number of Attended Appointments:				59	Percent of Appointments Attended:			28%
	Total Slo	ts 📃 Total Schedu	uled Appointme	nts 🗖 To	otal Attended	Appointments	No Show	
-	160 184 45 110	160 156 38 81	160 180 74 74	160 2	16 52 91	160 203 53 97	160 209 59 59 105	
Data Sou	Apr '15 rrce: CT HMIS	May '15	Jun '15	J	ul '15	Aug '15	Sep '15	



## Litchfield/Waterbury Coordinated Entry Report



## September-2015

