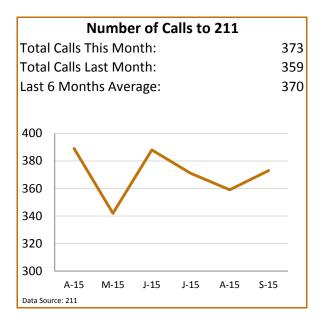
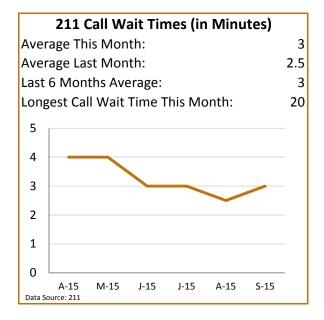
## Meriden, Middletown, Wallingford Coordinated Entry Report

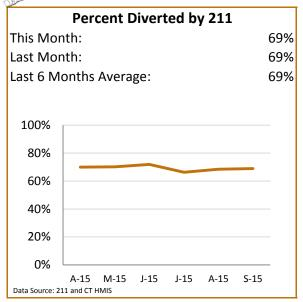








## September-2015



Appointment Capacity									
Total Number of Appointment Slots:				286 To		otal Number of No Shows:		49	
Total Number of Scheduled Appointments:				144	Percent of Ap	Percent of Appointment Capacity Filled:		50%	
Total Number of Attended Appointments:				60	Percent of Appointments Attended:			42%	
_					al Attended App		No Show	_	
	286	286	286	286	286	o 2	.86	_	
	159 83 75	124 70 54	141 74 64	169	77 67	152 81 54	144 60 49		
	Apr '15	May '15	Jun '15	Jul	'15	Aug '15	Sep '15		
Data Sour	Data Source: CT HMIS								



## Meriden, Middletown, Wallingford Coordinated Entry Report

