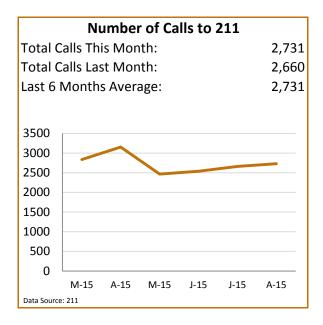
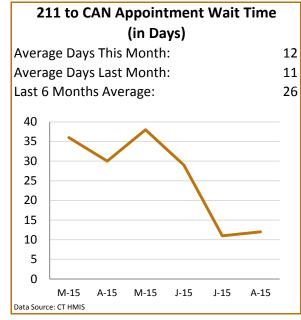
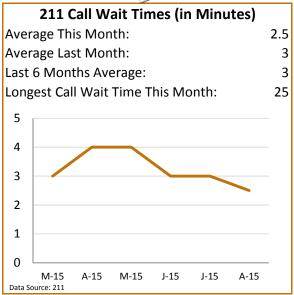
Greater Hartford Coordinated Entry Report

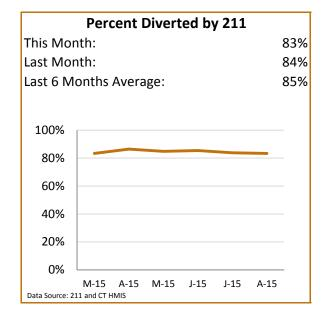


August-2015









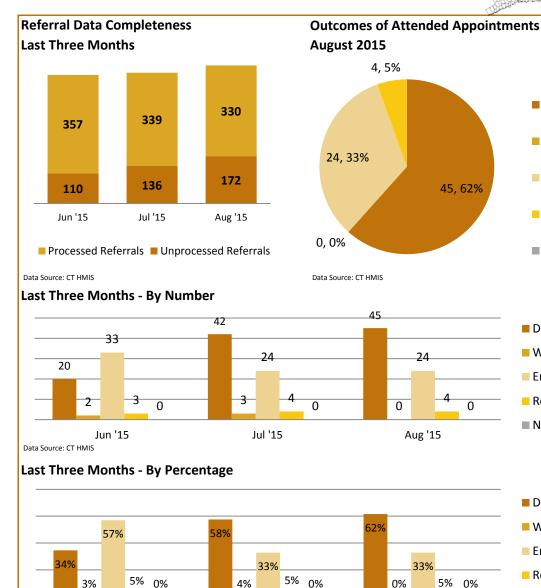
		Appointm	nent Capa	acity			
Total Number of Appointment Slots: Total Number of Scheduled Appointments:			394	Total Number of No Shows: Percent of Appointment Capacity Filled:			257 127%
			502				
Total Number of Attended Appointments:			73	Percent of Appointments Attended:			15%
Total Slo	ts 📕 Total Schec	duled Appointmer	nts 🗖 Tota	al Attended Ap	pointments	No Show	
597	616					_	
394	394	394 460	394 467	39	475	³⁹⁴ 502	
107 444	116 446	58		58 299	73 266	73	
Mar '15	Apr '15	May '15	Jun	'15	Jul '15	Aug '15	
Data Source: CT HMIS							



Greater Hartford Coordinated Entry Report



August-2015



4%

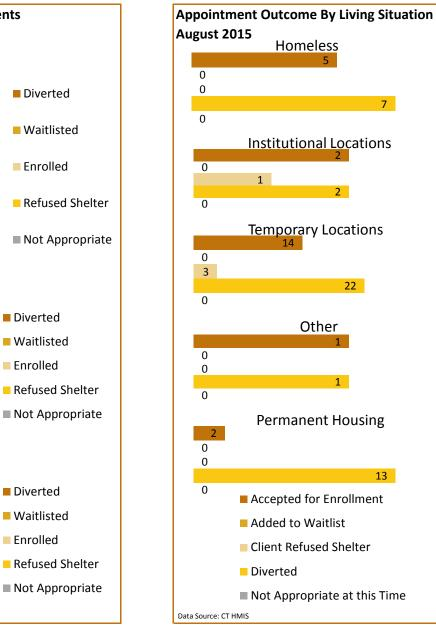
Jul '15

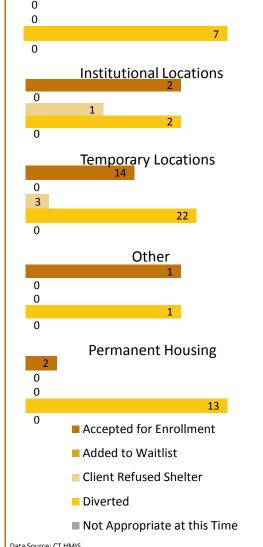
5% 0%

3%

Data Source: CT HMIS

Jun '15





Homeless



5% 0%

0%

Aug '15