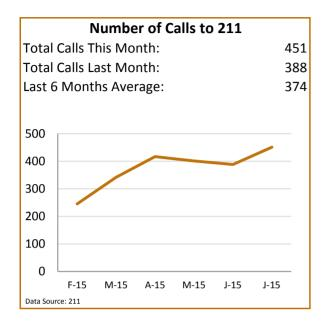
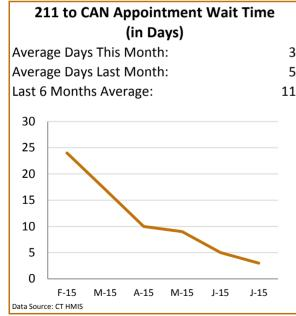
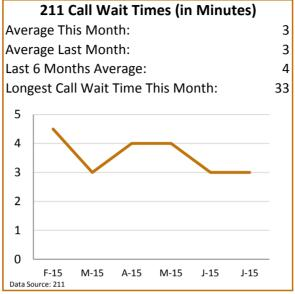
Southeastern CT Coordinated Entry Report

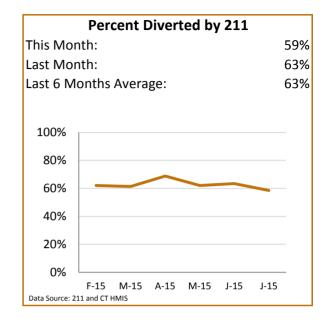


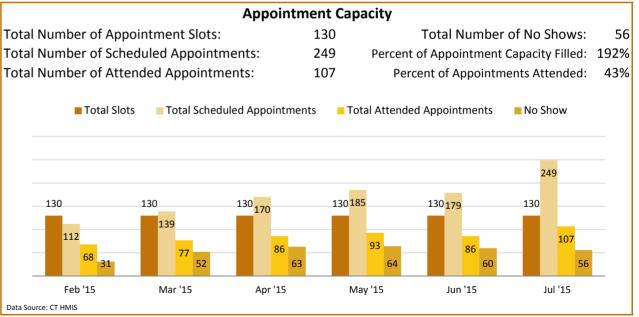
July-2015









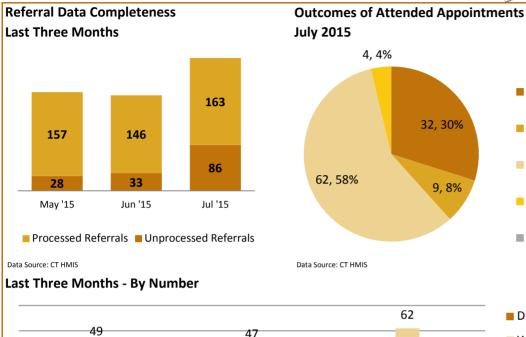




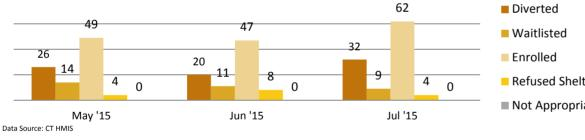
Southeastern CT Coordinated Entry Report



July-2015



Last Three Months - By Percentage



4,4%

32, 30%

9,8%

Diverted Waitlisted 58% 55% 53% Enrolled 9% Refused Shelter 23% 13% 4% 0% 0% 8% 15% 4% 0% Not Appropriate May '15 Jun '15 Jul '15 Data Source: CT HMIS

