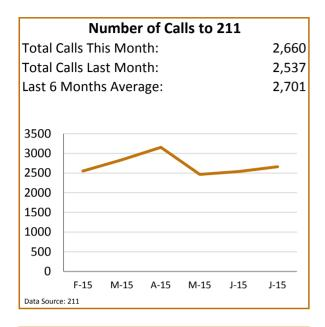
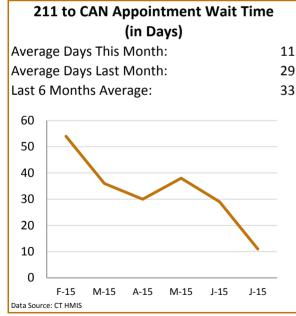
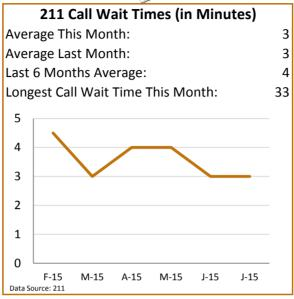
## Greater Hartford Coordinated Entry Report

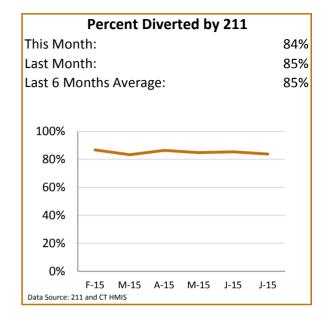


#### July-2015









		Appoint	nent Cap	acity			
Total Number of App	tal Number of Appointment Slots:				Total Number of No Shows:		266
Total Number of Scheduled Appointments: Total Number of Attended Appointments:			475				121%
			73				15%
Total Slo		lled Appointme	nts 🗖 Tc	otal Attended	Appointments	No Show	
394 396 69 306	597 394 107 107 444	394 116 44		50 58 316	<sup>394</sup> 467 58 299	<sup>394</sup> 475 73 266	
Feb '15	Mar '15	Apr '15	М	ay '15	Jun '15	Jul '15	
Data Source: CT HMIS							



## **Greater Hartford Coordinated Entry Report**



Diverted

Waitlisted

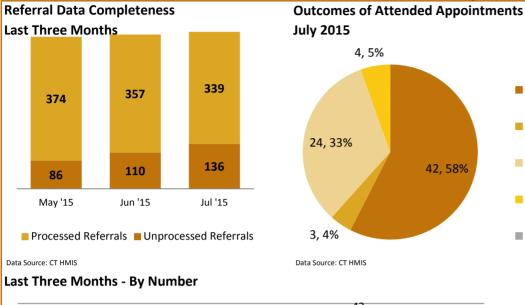
Enrolled

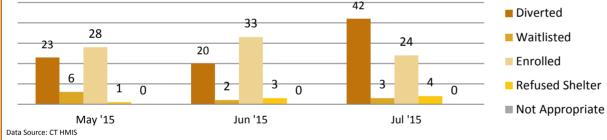
Refused Shelter

Not Appropriate

42, 58%

#### July-2015





4,5%

24, 33%

3,4%

# Last Three Months - By Percentage

